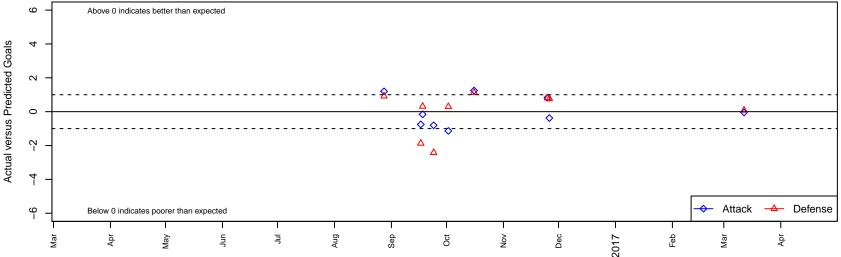
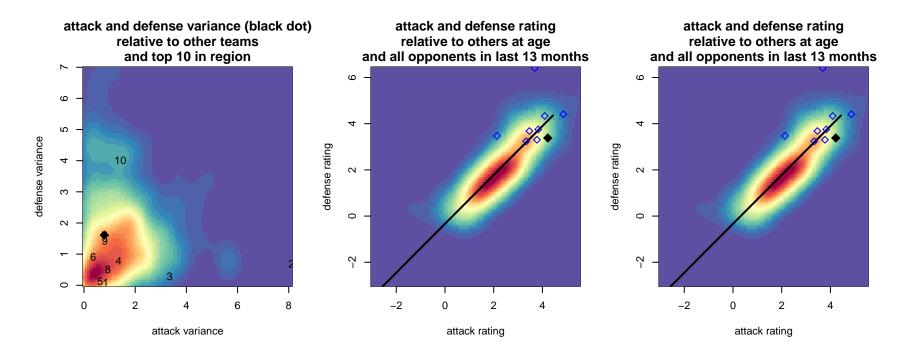
Central Valley SJ Quakes Academy G02

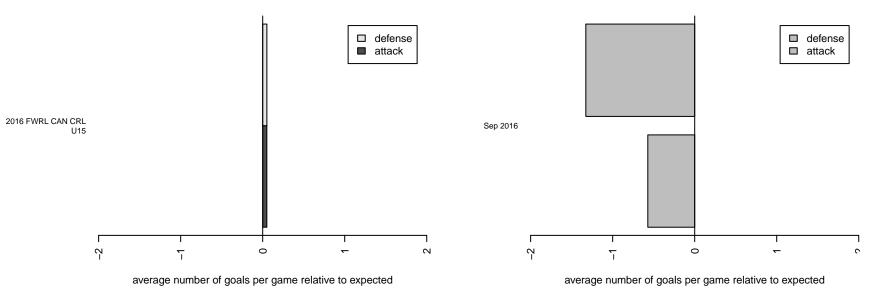
alt names used:Venues played:, CANCV SJ EARTHQUAKES 02G ACADEMY2016 FWRL CAN CRL U15G02 total strength=1897CV SJ EARTHQUAKES 02G ACADEMY (CAN)2016 NorCal NPL 02 NPL 1 Westattack=68.03 defense=29.38CV/SJEQ 2002G PDA I2016 Surf College Showcase Super White U15fall league = NorCal NPL 02 NPL 1 WestCV SJ EARTHQUAKES 02G ACADEMY2016 Surf College Showcase Super White U15



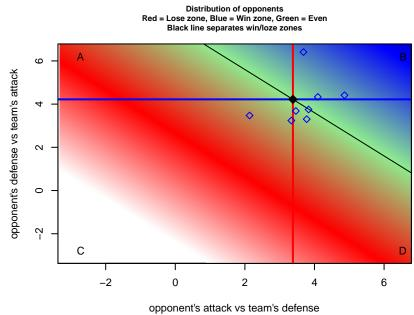




Performance relative to 13 month average



Performance relative to 13 month average



lot. A=Neither has attack advantage, B=Opponent has both attack and defense advantage, C=Opponent has both attack and defense disadvantage, D=Both have

te	home		away		venue	pred.home	pred.a
03–12	Central Valley SJ Quakes Academy G02	1	Vision WV Academy G02	2	2016 FWRL CAN CRL U15	1.05	2.08
11–26	FRAM Hoffman G02	1	Central Valley SJ Quakes Academy G02	2	2016 Surf College Showcase Super White U	1.76	2.38
11–25	Arsenal FC EGSL G02	1	Central Valley SJ Quakes Academy G02	2	2016 Surf College Showcase Super White U	1.80	1.17
10–16	Santa Clara Sporting Green G02	0	Central Valley SJ Quakes Academy G02	3	2016 FWRL CAN CRL U15	1.13	1.75
10–02	MVLA City White G03	0	Central Valley SJ Quakes Academy G02	1	2016 FWRL CAN CRL U15	0.29	2.14
09–24	FC Elk Grove Platinum 1 G02	7	Central Valley SJ Quakes Academy G02	0	2016 FWRL CAN CRL U15	4.58	0.80
09–18	Central Valley SJ Quakes Academy G02	0	Ethos FC Saints Blue G02	1	2016 FWRL CAN CRL U15	0.16	1.3′
09–17	Santa Clara Sporting Green G02	3	Central Valley SJ Quakes Academy G02	1	2016 NorCal NPL 02 NPL 1 West	1.13	1.75
08–28	Central Valley SJ Quakes Academy G02	4	Livermore Fusion SC Maroon G02	0	2016 FWRL CAN CRL U15	2.80	0.92